Submittal Data: EW-C50A



Job Name:	Location:	
Purchaser:	Submitted By:	
Submitted To:	Engineer:	
Date:	Application:	



ltem		Specifications	
Power supply	Rating	100-240 VAC ±10%, 50/60 Hz, single phase	
Power consumption		15W	
LAN1, LAN2		100BASE-TX	
RS-485		For connecting a watt-hour meter (Modbus-RTU)	
External	Input	Photocoupler input (4 inputs x 2)	
input/output	Output	Transistor output (2 outputs x 2) (sink type)	
Ambient conditions	Operating temperature range	-10°C to +55°C (+14°F to +131°F)	
	Storage temperature range	-20°C to +60°C (-4°F to +140°F)	
	Humidity	30% to 90% RH (non-condensing)	
Exterior		Body: Electrogalvanized steel sheet, Cover: PC+ABS	
External dimensions	WxHxD	185 x 278 x 60.3 mm (7-5/16 x 10-31/32 x 2-3/8 in)	
		When installed on the installation frame: 185 x 278 x	
		81.5 mm (7-5/16 x 10-31/32 x 3-7/32 in)	
Weight		1.9 kg (5 lbs)	
Installation conditions		In the metal control box installed indoors	

Optional Software with Pin Code

- EW-C50-PCS Proposal Charge Function
- EW-C50-PW Personal Web Function
- EW-C50-PLC
 PLC General Equipment
 Function
- EW-C50-BACNET
 BACnet Interface Function

- For detailed functions, refer to the technical manuals.
- The centralized controller of EW-C50A combines Web function, which enable the system management on a PC browser screen*1.
 - *1 Operating system requirement: Microsoft® Windows 11® (64bit), Microsoft® Windows 10® (64bit), Macos® Browser requirement: Microsoft® Edge®, Google Chrome™, Safari®
- Usable as expansion controller for AE-C400A.
- Together with PI controller, DIDO controller, or Modbus*2, many optional functions like "Peak-cut", "Energy saving", "General equipment management", "Scheduling" etc, can be carried out.

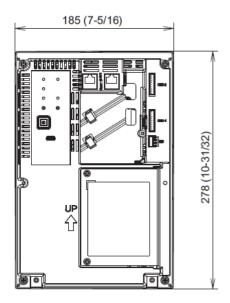
Refer to section of PI and/or DIDO controller for details on these controllers.

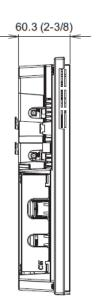
- *2 For connectable unit models, refer to the Instruction Book (Detailed Operations) for AE-C400A/EW-C50A.
- One EW-C50A can control up to 50 units (including LOSSNAY).
 - The maximum number of connectable units depends on the model. Refer to the Technical Manual.
- EW-C50A's Web functions, alarming E-mail containing address and error code can be sent to appointed E-mail address.
- The interlock-control option enables interlocked operations of air conditioning unit groups and the general equipment groups, based on the changes of status in the ON/OFF, Mode, or Error signals. (Can be set from the Initial Setting Tool only).
- CO₂ level can be indicated on EW-50A's web browser by connecting CO₂ sensor to LOSSNAY.
- CITY MULTI is compatible with large-scale BMS management via BACnet®. BACnet® is an open transmission protocol widely used at BMS, and related equipment control.
- CITY MULTI can easily combine into a Building Management System (BMS) via EW-C50A/ AE-C400A
- BACS-AP50E can control up to 50 units/groups (including LOSSNAY).
 - *To use the BACnet® function on EW-C50A/ AE-C400A, BACnet® license registration is required

Note: EW-C50A/AE-C400A and BACS-AP50E cannot be used together.

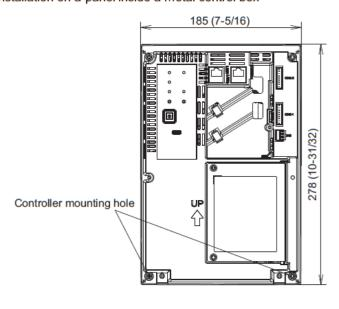
Unit: mm (in)

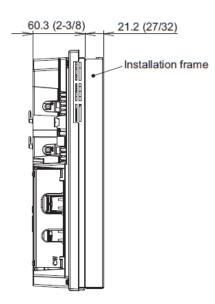
Controller





Installation on a panel inside a metal control box





Installation on a DIN rail

